


Jigsaw Puzzle

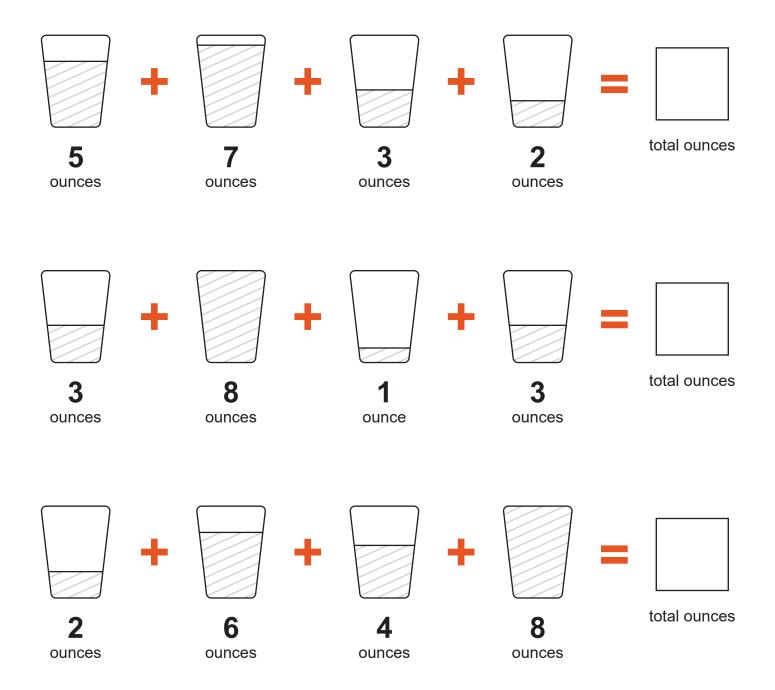
Color in the puzzle pieces below. Once you are finished coloring, ask an adult to help you cut out the pieces and then build your puzzle!



Milk Mathematics

Did you know the average dairy cow produces eight gallons of milk per day — that's over 100 glasses of milk! Add up each amount of milk in the cups below to find the total ounces in each row.

Source: Dairy Management Inc



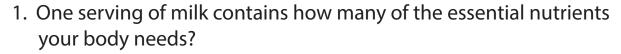
Dairy Discovery

Lots of our favorite foods contain dairy — but not all of them! Color in only the foods containing dairy below.



Dairy Trivia

Time to test your dairy knowledge! Read each question below and circle the answer you think is correct. Check your answers at the bottom of the page and write your total number of correct answers in the box.



five eight thirteen three



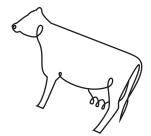
2. How many varieties of cheese are made in Wisconsin?

300 500 100 over 600



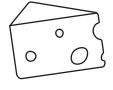
3. How many hours do dairy cows spend eating each day?

three two one



4. What is the most popular type of cheese in the United States?

cheddar asiago mozzarella feta



5. How much does the average dairy cow weigh?

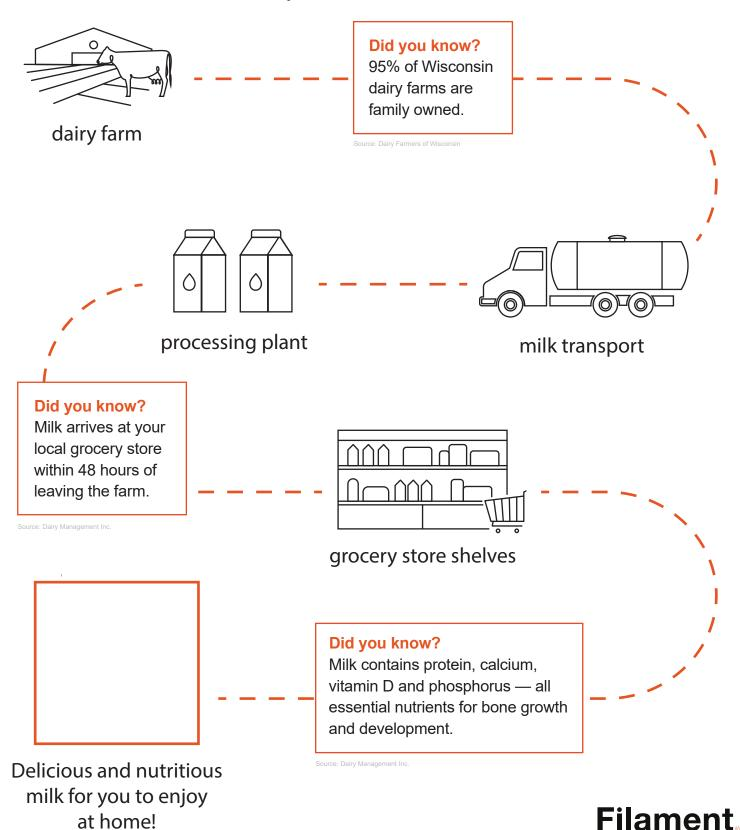
300 pounds 600 pounds 900 pounds 1,200 pounds

6. What is a great beverage to drink after a workout because it helps rehydrate and refuel muscles?

chocolate milk coffee fruit juice soda

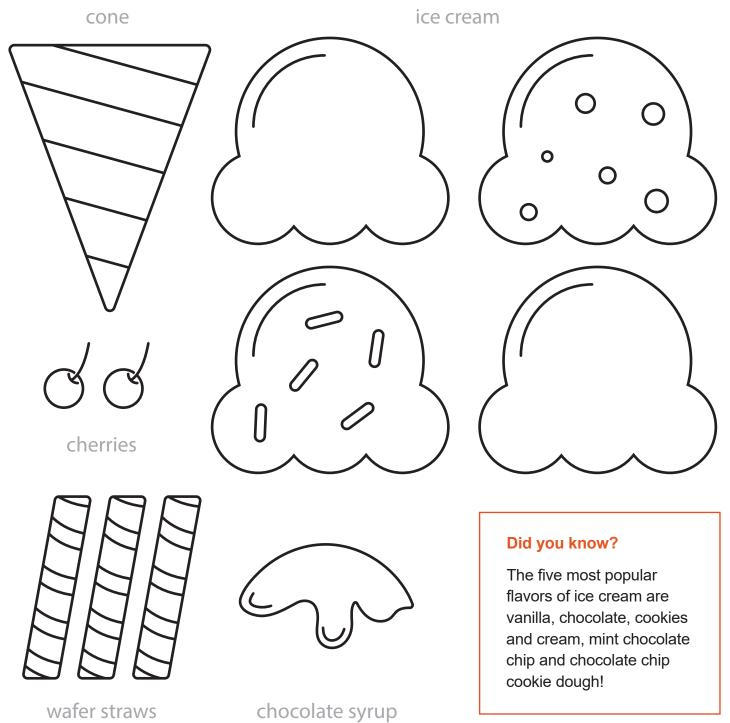
From Farm to Fridge

Milk goes through quite the journey before you're able to dig in. Trace the dotted line below to see how milk travels from the farm to your fridge, and at the end of the route, draw your own house!



Ice Cream Creations

Color each part of your ice cream cone, have an adult cut out each piece, then stack your pieces together to create a paper ice cream cone! Just remember, you can't actually eat this one.



Source: Dairy Farmers of Wiscons